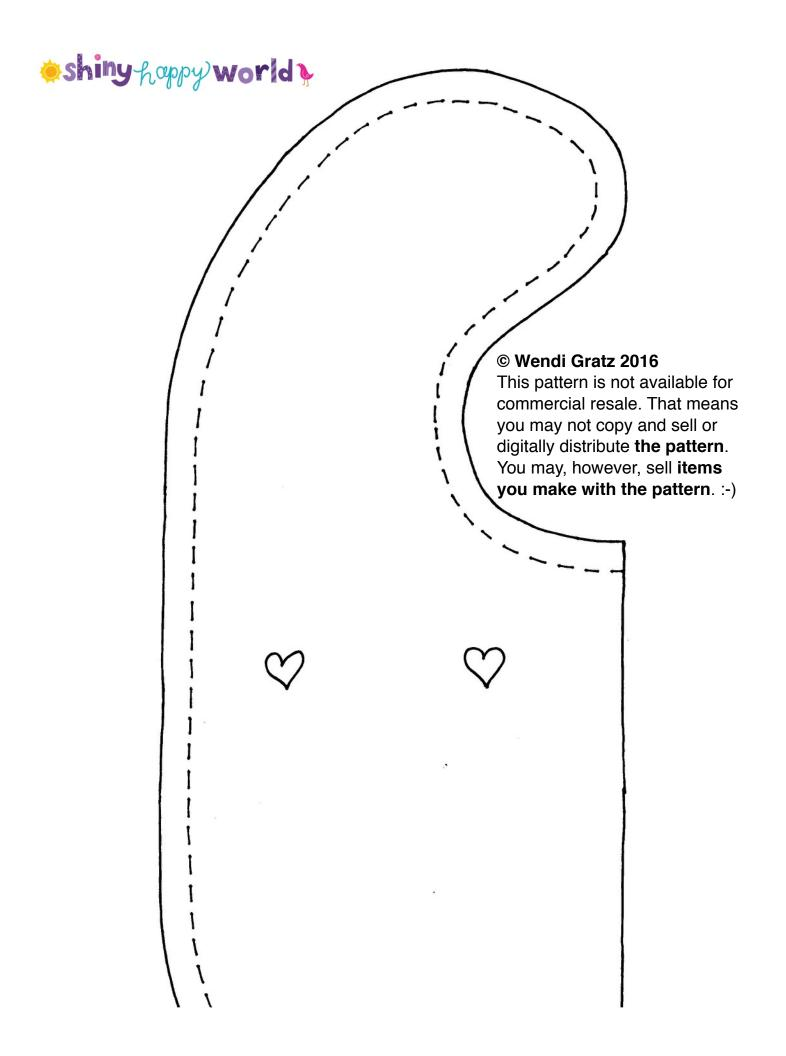


Make this easy baby bib pattern! You can find complete instructions at <a href="http://www.shinyhappyworld.com/2016/01/baby-bib-pattern-adorable-and-free.html">http://www.shinyhappyworld.com/2016/01/baby-bib-pattern-adorable-and-free.html</a>.


Happy stitching!

Best, Wendi



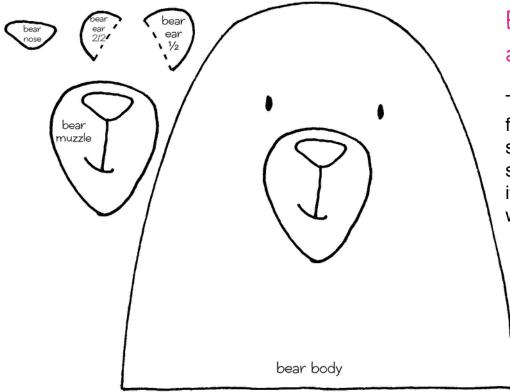






## Bear - regular orientation

Use this bear as an embroidery pattern and as a reference to see how the pieces go together.



## Bear - reversed and exploded

This version has been flipped and "exploded" so all the pieces are separated for you. Use it for appliqué with fusible adhesive.

