

Stitch up a fun Wanted: Dead or Alive poster! I include a Peg Leg Pete pattern with an image of a boy pirate, and also a Hurricane Hattie pattern with an image of a girl pirate. You can even personalize the poster with your own pirate's name!

Happy stitching!

Wendi

shiny happy world

Throughout the pattern, the **purple text** links to online video tutorials demonstrating the stitch used. Find videos teaching all the embroidery basics (how to transfer a pattern, etc.) **here**.

As with any embroidery pattern, you can **enlarge or reduce the pattern to make it any size you like**, and use whatever colors and stitches you choose. Here's all the info on the colors and stitches I used. . .

All stitching is done with DMC #3371.

"For robbery. . . skullduggery" text - backstitch with 4 strands of thread

Dots on bandana - French knots with 6 strands of thread

Everything else - backstitch outlines with 6 strands of thread. Fill all letters and eye patch with **long and short stitch** using 6 strands of thread.

If you want to substitute a custom pirate name you have two options.

- 1. Cut or trace the letters from the alphabets below. Use the smaller size font on the smaller versions of the poster, the larger font on the larger posters.
- 2. Maybe you don't want to cut or trace all those itty bitty letters? Type it up using the font Century Schoolbook L Bold it's a basic font available on most computers. The font size will depend on the length of your name just play with it until it looks right in the poster I used 50 pt for the larger poster and 33 for the small ones.

Either way - cut out the new name and tape or glue it over the current name on the poster. Transfer the new pattern using your favorite technique. Easy peasy!

© Wendi Gratz 2014

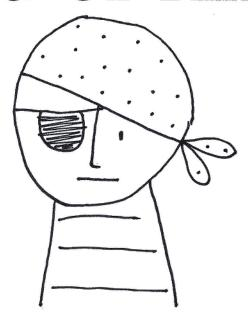
This pattern is for personal use only and is not available for commercial resale. That means you **may not** copy and sell or digitally distribute the pattern. You **may**, however, sell items you make with the pattern - as long as you are making them yourself.

Did you have fun?

I hope so! Please visit **Shiny Happy World** for more patterns, plus lots of free projects and helpful tutorials.


ABCDEFGHIJKLM NOPQRSTUVWXYZ abcdefghijklm nopgrstuvwxyz ABCDEFGHIJKLM NOPQRSTUVWXYZ abcdefghijklm nopgrstuvwxyz

ABCDEFGHIJKLM NOPQRSTUVWXYZ abcdefghijklm nopgrstuvwxyz **ARCDEFGHIJKLM** NOPQRSTUVWXYZ abcdefghijklm nopqrstuvwxyz



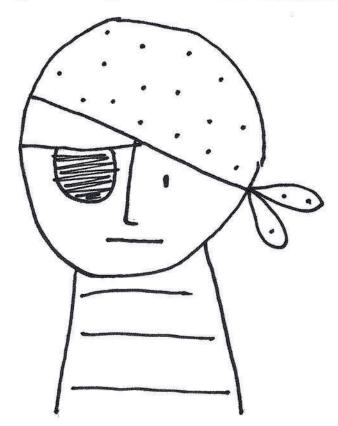
Peg Leg Pete

For robbery on the high seas and general skullduggery.



Peg Leg Pete

For robbery on the high seas and general skullduggery.

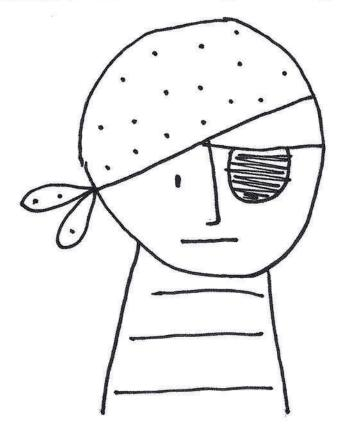


Peg Leg Pete

For robbery on the high seas and general skullduggery.

\$1,000,000 REWARD

shiny happy world




Peg Leg Pete

For robbery on the high seas and general skullduggery.


\$1,000,000 REWARD

shiny happy world




Hurricane Hattie

For robbery on the high seas and general skullduggery.




Hurricane Hattie

For robbery on the high seas and general skullduggery.



Hurricane Hattie

For robbery on the high seas and general skullduggery.



Hurricane Hattie

For robbery on the high seas and general skullduggery.